# Community Scrutiny Healthcheck 2015/16 - July to September 2015 / Quarter 2



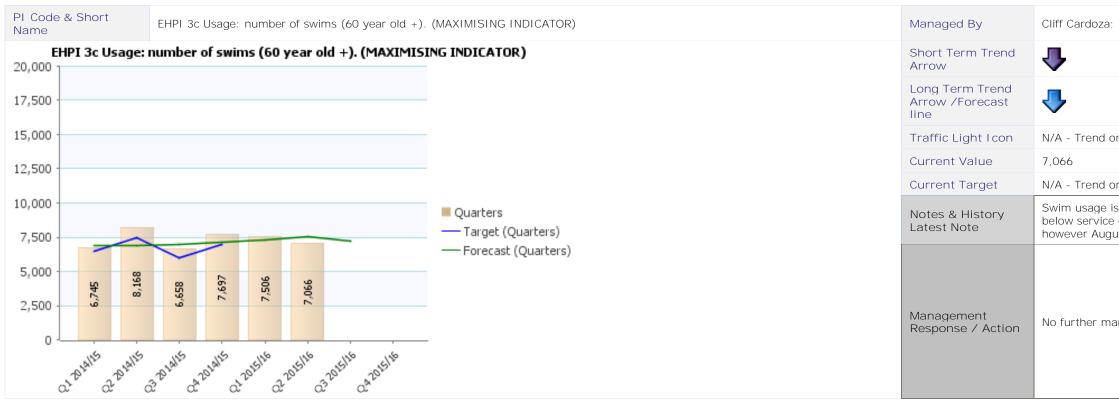


enjamin Wood
tford Market is now operated by Bishop's Stortford under tendered contract arrangements. Income from vill no longer be reported as part of this indicator. 2015/16 was the last period this income was included cline in the short term trend. Income from Bishops ket will be subject to separate reporting mechanisms nitoring of the contract. Income from Hertford and s is slightly above target for this period and breaks ws - Hertford £12,161.40, Ware £3,102.90.
n trend compares current performance against the the last four quarters and therefore takes account of e received for Bishop's Stortford in 2014/15. The long

we move to a period whereby past data does not include Bishop's Stortford. No further management response required at this stage.


PI Code & Short Name	EHPI 11.2 Number of producers at Hertford	farmers market. (MAXIMISING INDICATOR)	Managed By	Paul Pullin; Benja
EHPI 11.2 Number of	producers at Hertford farmers market. (M	AXIMISING INDICATOR)	Short Term Trend Arrow	<b>1</b>
80			Long Term Trend Arrow /Forecast line	
60			Traffic Light I con	0
50			Current Value	63
			Current Target	57
40 30 - 5 g	55 53 53	Quarters — Target (Quarters)	Notes & History Latest Note	The number of p conform to profil representing alm
20	<sup>15</sup> C	Forecast (Quarters)		stalls.
10			Management	No further mana
01-20-4115 02-20-4115 03-7	0.420 AL 0.120 BHS 0.220 BHS 0.320 BHS 0.420 BHS		Response / Action	

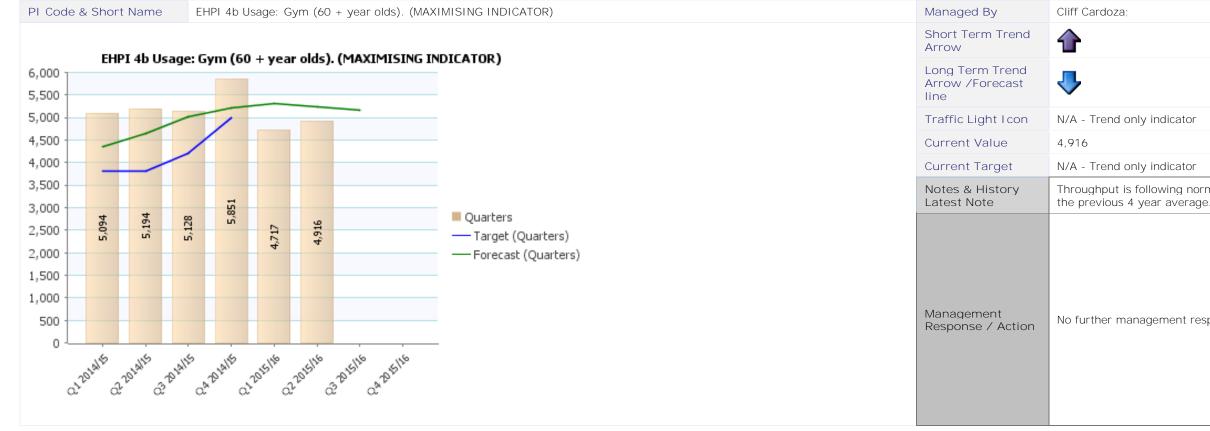
Directorate Customer and Community Services Service Area Environmental Services and Leisure



## Essential Reference Paper 'B'

Paul Pullin; Benjamin Wood
<b>^</b>
•
63
57
The number of producers at Hertford Farmers market continues to conform to profile (slightly increased from previous quarters) representing almost full capacity to the pitch space available for stalls.
No further management response required at this stage.
Cliff Cardoza;
N/A - Trend only indicator
N/A - Trend only indicator 7,066
7,066
7,066 N/A - Trend only indicator Swim usage is following normal trend patterns but throughput is below service expectations. Swimming is declining nationally



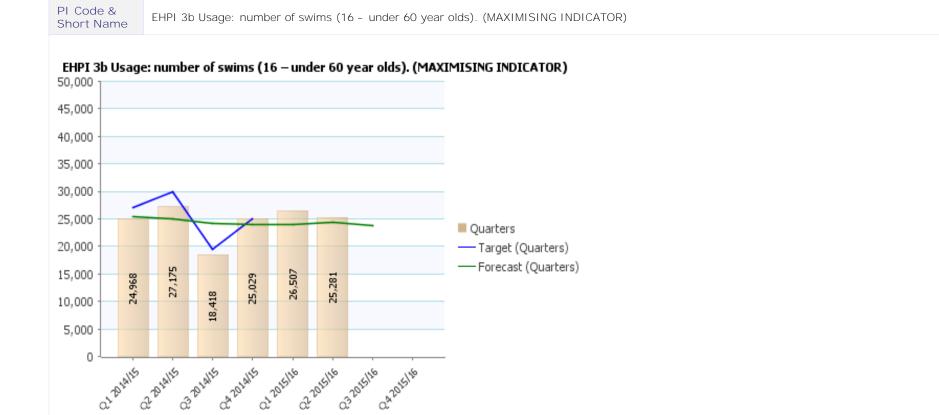


Throughput figures for this age group are following normal trends, although down on previous year they are still above the 4 year

No further management response required at this stage.

Throughput is following normal trends and performing well against

PI Code & Short Na		EHP	I 3a Us	age: nu	umber (	of swim	ns (under 16). (M.	AXIMISING INDICATOR)	Managed By	Cliff Cardoza;
20,000 E	HPI 3a	Usage	: numb	er of si	wims (	under 1	16). (MAXIMISIN	G INDICATOR)	Short Term Trend Arrow	î
17,500		$\wedge$							Long Term Trend Arrow /Forecast line	
15,000	-	$\square$							Traffic Light I con	N/A - Trend only
12,500	/			1		-			Current Value	15,466
10,000									Current Target	N/A - Trend only
7,500	13,880	14,819	9,135	12,427	12,218	15,466		<ul> <li>Quarters</li> <li>— Target (Quarters)</li> <li>— Forecast (Quarters)</li> </ul>	Notes & History Latest Note	Swim usage is for service expectation performance again therefore takes a that period.
2,500 0	ALANS Q2	atalits 3		201415 O	2015116	22015116	3 <sup>205116</sup> 04 <sup>20516</sup>		Management Response / Action	No further mana



Managed By	Cliff Cardoza;
Short Term Trend Arrow	₽
Long Term Trend Arrow /Forecast line	
Traffic Light I con	N/A - Trend only
Current Value	25,281
Current Target	N/A - Trend only
Notes & History Latest Note	Swim usage is for service expectat month for this su and this has dep leisure provider further drops in
Management Response / Action	No further mana

nly indicator

nly indicator

s following normal trend patterns and in line with ations. The long term trend compares current against the average over the last four quarters and account of the good performance that occurred in

nagement response required at this stage.

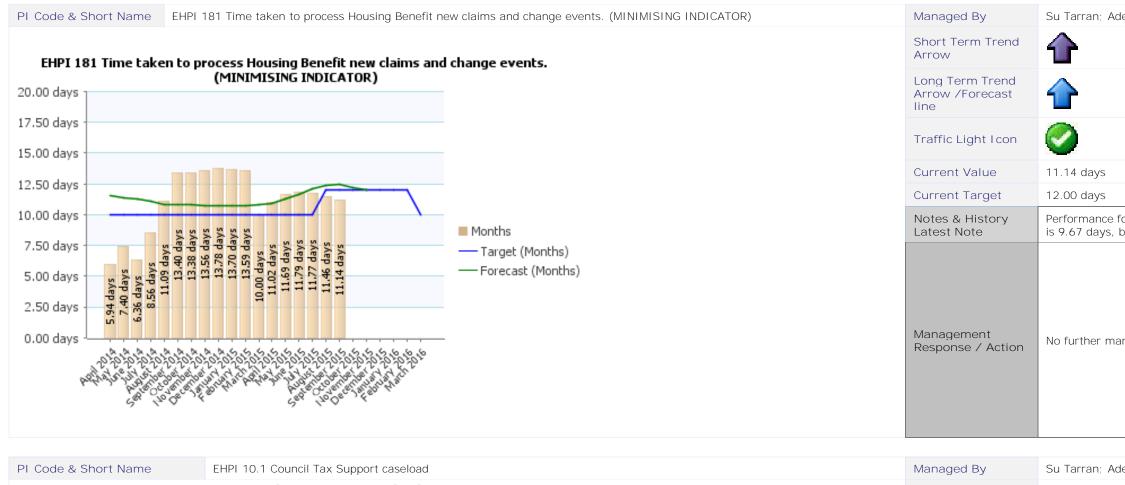
ly indicator

ly indicator

following normal trend patterns but is down on itions. August 2015 appears to have been a poor swimming age group compared to previous years epressed the quarterly total. To be raised with the and a future programme to be agreed to prevent this age category.

agement response required at this stage.

Directorate Finance and Support Services Service Area Revenues and Benefits





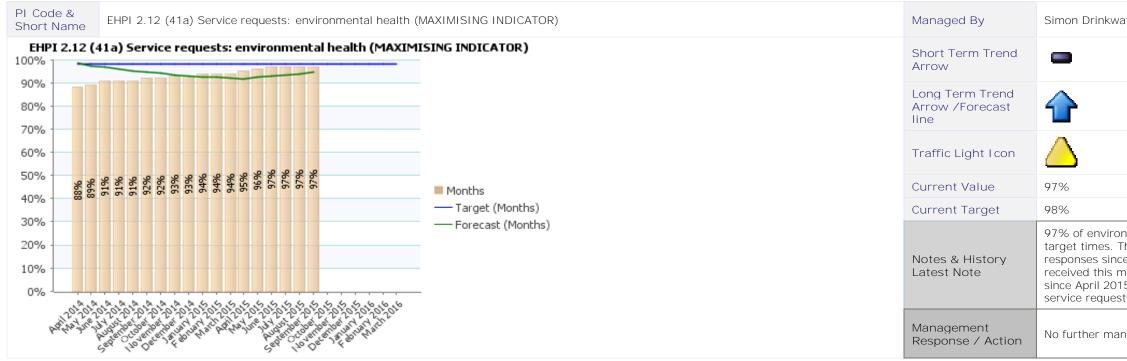
#### **Essential Reference Paper 'B'**

dele Taylor
for the period of 4 August 2015 to 8 September 2015 bringing the cumulative down to 11.14 days
anagement response required at this stage.
dele Taylor
dicator

The service is expecting a steady decline until central government strategies are applied



Directorate Neighbourhood Services Service Area Community Safety and Health



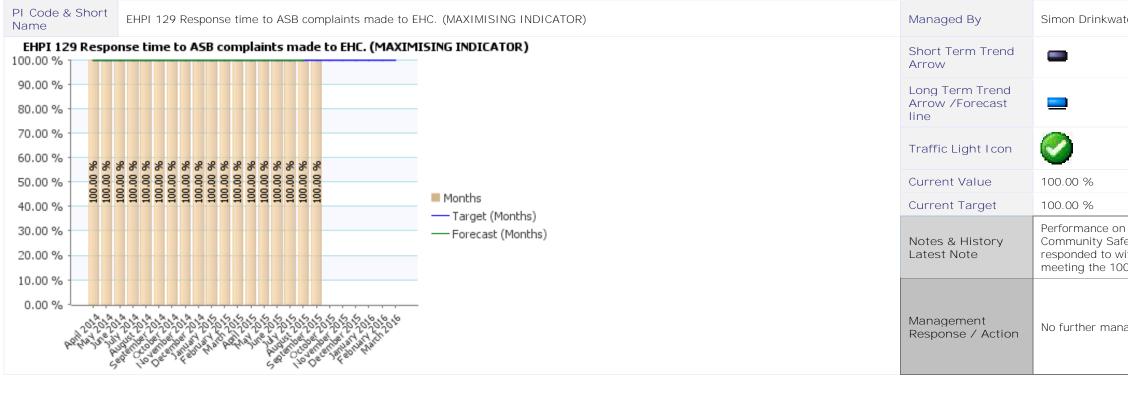
ele Taylor	el	le	Taylor	
------------	----	----	--------	--

The service is expecting a steady decline until central government

No further management response required at this stage.

Simon Drinkwater; Brian Simmonds

97% of environmental health service requests responded to within target times. This equates to 60 service requests missing their first responses since April 2015. 280 service requests have been received this month. 1727 service requests have been received since April 2015. This represents a 0% decrease in number of service requests from this time last year.





EHPI 3.1 The number of formal warnings issued to drivers and operators by the Licensing team. (This includes matters like - failure to produce Managed By Brian Simmonds documents, parking issues and driver conduct). (MAXIMISING INDICATOR)

documents, parki	ng issues and driver conduct). (MAXIMISING INDICATOR)		
		Short Term Trend Arrow	₽
team. (This includes matters driver co	warnings issued to drivers and operators by the Licensing like - failure to produce documents, parking issues and onduct). (MAXIMISING INDICATOR)	Long Term Trend Arrow /Forecast line	New indicator the trend can be anal
5		Traffic Light I con	N/A - Trend only
.5		Current Value	0
3.5		Current Target	N/A - Trend only
3		Notes & History Latest Note	No warnings issue probably be dealt
2.5 2 1.5 1 0.5 0 1 1 0.5 0 1 1 0.5 0 1 1 0.5 0 1 1 0 1 1 1 1 1 1 1 1 1 1 1 1 1	Months — Target (Months) — Forecast (Months) — Forecast (Months)	Management Response / Action	No further manag

eater; Brian Simmonds	
afety Team at East Herts Council all of which were within the minimum of two working days, therefore 00% target.	ater; Brian Simmonds
afety Team at East Herts Council all of which were within the minimum of two working days, therefore 00% target.	
afety Team at East Herts Council all of which were within the minimum of two working days, therefore 00% target.	
afety Team at East Herts Council all of which were within the minimum of two working days, therefore 00% target.	
afety Team at East Herts Council all of which were within the minimum of two working days, therefore 00% target.	
afety Team at East Herts Council all of which were within the minimum of two working days, therefore 00% target.	
nagement response required at this stage.	afety Team at East Herts Council all of which were within the minimum of two working days, therefore
nagement response required at this stage.	
	nagement response required at this stage.

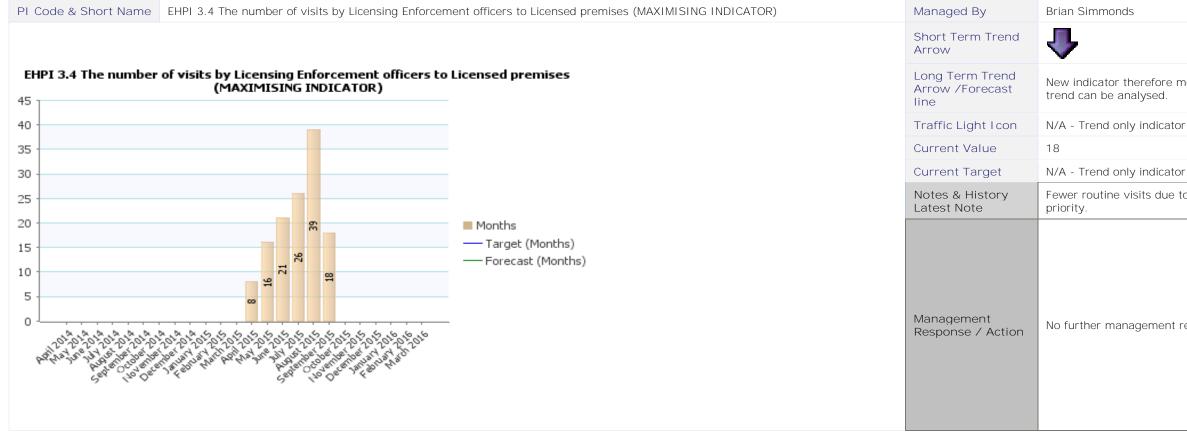
herefore more data is required before long term nalysed.

ly indicator

ly indicator

sued, some complaints are still ongoing but will alt with by way of warning letters.

agement response required at this stage.





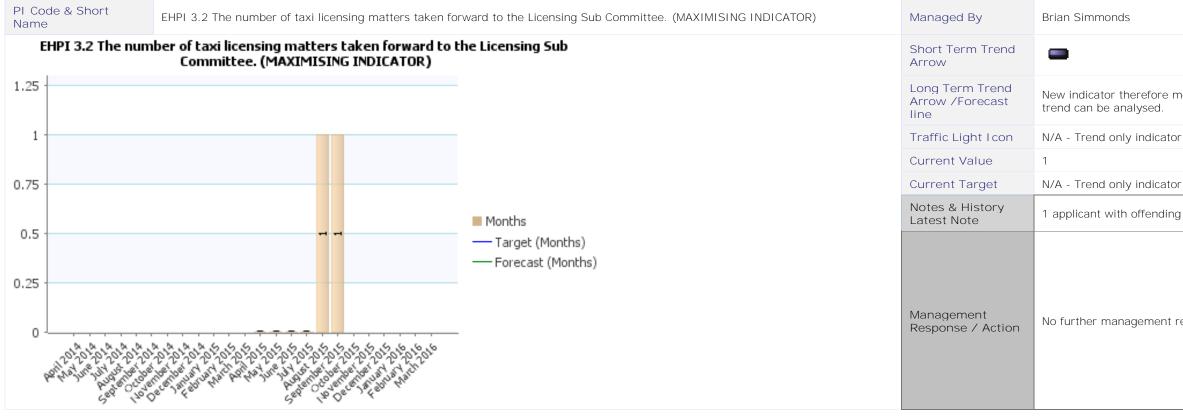
New indicator therefore more data is required before long term

Fewer routine visits due to staff leave. Complaint led visits were the

No further management response required at this stage.

New indicator therefore more data is required before long term

No applications were made in September 2015





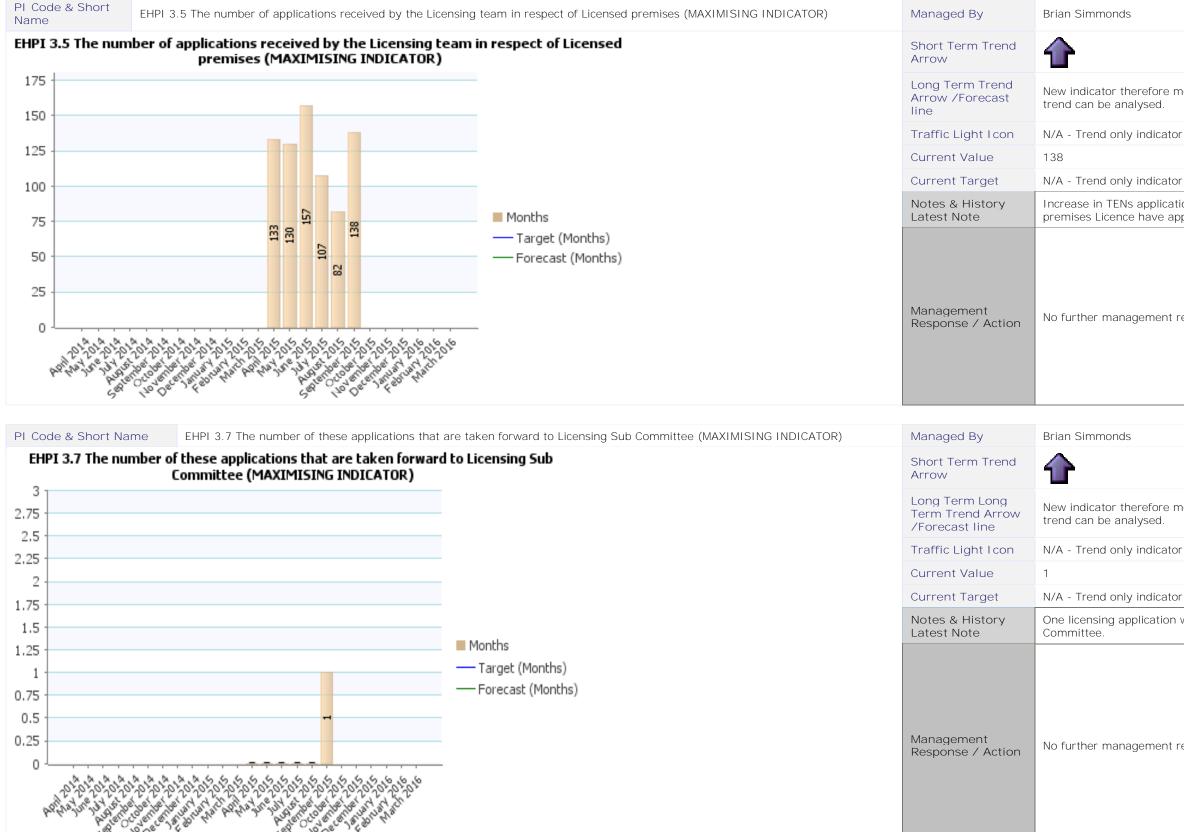
New indicator therefore more data is required before long term

1 applicant with offending history, policy requires sub committee

No further management response required at this stage.

New indicator therefore more data is required before long term

Increase of 3 events from the same time period last year.



New indicator therefore more data is required before long term

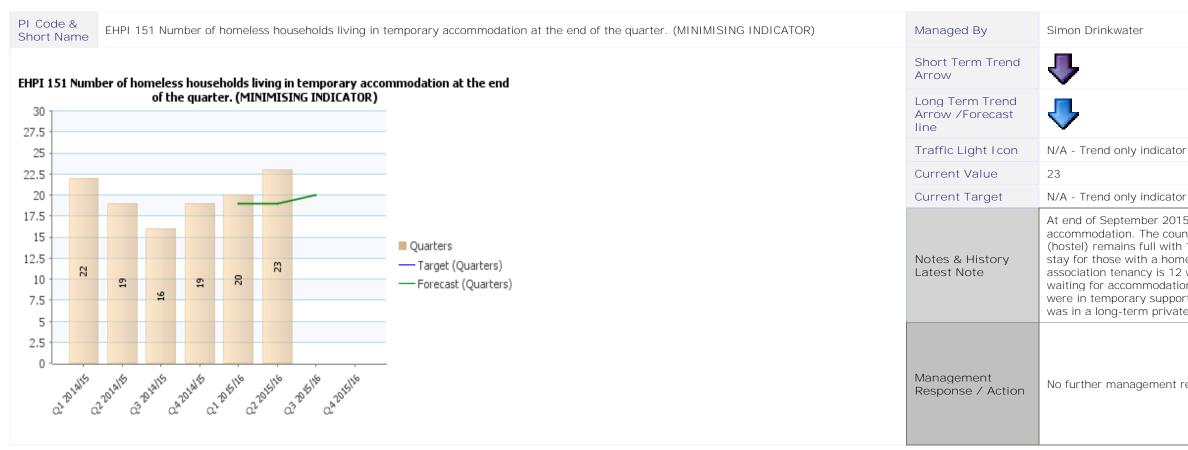
Increase in TENs applications since last month and amendments to premises Licence have appear to explain the increase

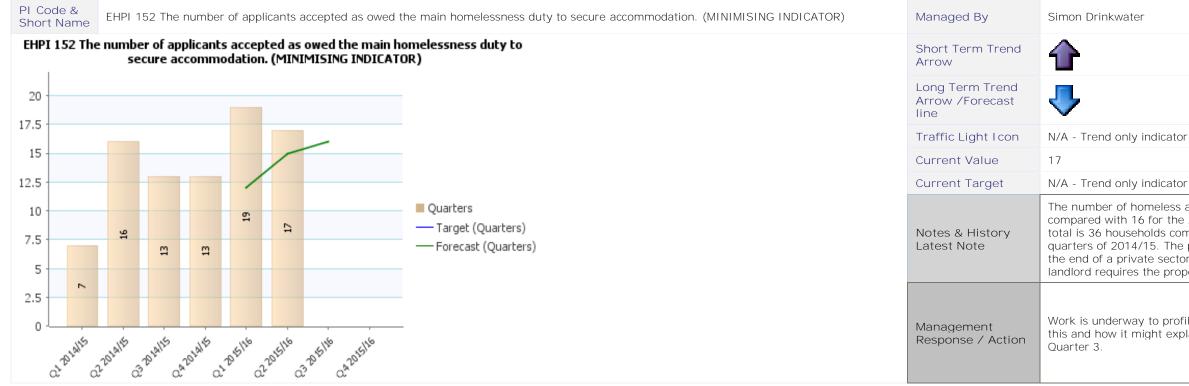
No further management response required at this stage.

New indicator therefore more data is required before long term

One licensing application was taken forward to Licensing Sub

Directorate Neighbourhood Services Service Area Housing





#### **Essential Reference Paper 'B'**

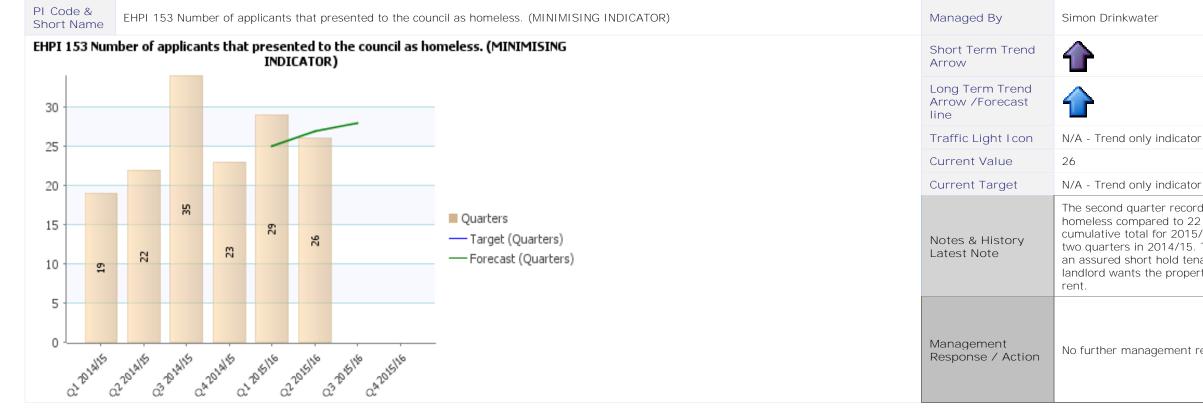
а	t	е	r

At end of September 2015 there were 23 households in temporary accommodation. The council owned temporary accommodation (hostel) remains full with 12 households. The average length of stay for those with a homeless duty before moving onto a housing association tenancy is 12 weeks. Four households were in B&B waiting for accommodation in the council's hostel. Six households were in temporary supported accommodation and one household was in a long-term private sector leased property.

No further management response required at this stage.

The number of homeless acceptances in the 2nd quarter was 17 compared with 16 for the 2nd guarter 2014/15. The cumulative total is 36 households compared to 23 households for the first two quarters of 2014/15. The primary reason for homelessness remains the end of a private sector assured short hold tenancy because the landlord requires the property back.

Work is underway to profile homelessness presentations, results of this and how it might explain performance will be available from



PI Status	Long Term Trends	Short Term Trends	
Alert	Improving	Improving	
🛆 Warning	No Change	No Change	
ОК	Getting Worse	Getting Worse	

The second quarter recorded 26 households as presenting as homeless compared to 22 for the same guarter 2014/15. The cumulative total for 2015/16 is 55 compared to 41 for the same two quarters in 2014/15. The primary reasons remains the end of an assured short hold tenancy in the private sector where the landlord wants the property back to either sell or re-let at a higher